





The next generation LakeEze® Ladder® brings modern design, customization, and innovation to the forefront of lakeside accessories.

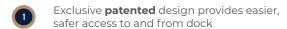




For additional options visit LakeEze.com



Key Features:





Tall grab rail with tall side hoops for added stability

Reversable ladder handrail side with the option to have one or two handrails

Stable sitting surface in the water with 350 lb (5-Step), 300 lbs (6-Step) weight capacity- load cycle tested 28,000+ times with no failures

High-quality aluminum ladder and handrail design with stainless steel hardware and brass nuts, all rust-resistant

EzePull Technology allows the ladder to easily rotate into the stowed position with minimal effort requiring only 40 lbs of pull force for a 5-Step, 60 lbs of pull force for a 6-Step and is rated for 10,000+ cycles

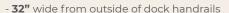
B Ladder mounting ties into frame or spans many boards to prevent damage to decking

Steps are made of high strength glass-filled nylon with a gentle, non-skid surface, perforated to reduce drag, making lifting easier, and come in a variety of UV resistant colors

Easy to follow installation instructions

Ideal for **all ages** and furry friends

Dimensions:



- Ladder width of 27 1/2"
- Tread depth of 11 3/4" with 1 3/8" of overlap
- Riser height of 9 1/2"

OPTIONS:

5-Step Version:

- 86" tall at the peak of its rotation
- Bottom step is 44 3/8" below the deck height

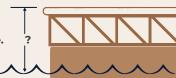
6-Step Version:

- 101" tall at the peak of its rotation
- Bottom step is ${\bf 53~7/8"}$ below the deck height

HOW MANY STEPS DO I NEED?

Measure the distance from the top of your dock to the water line.

- 5 Step: Less than 19"
- 6 Step: 19" and greater



For more information visit LakeEze.com



SCAN FOR INSTALL GUIDE



SCAN FOR VIDEO